

Research Journal of Pharmaceutical, Biological and Chemical Sciences

Microelectronics Materials Based on BST-Ceramics.

H.A. Sadykov^{*}, L.A. Reznichenko, L.A. Shilkina, A.G. Abubakarov, I.A. Verbenko, A.A. Pavelko, G.M. Konstantinov, S.I. Shvetzova, and A.V. Pavlenko.

Research Institute of Physics of the Southern Federal University, Stachki Ave., 194, Rostov-on-Don, 344090, Russia.

ABSTRACT

The presented paper describes the production of specimens made from solid solutions of the system $Ba_{1-x}Sr_xTiO_3$ ($0 \le x \le 1.0$); the production technology included solid-phase synthesis with the following sintering using regular ceramic technology. On the basis of the study of their structure, granular structure and dielectric properties it was concluded that it is possible to apply compositions with x = 0.2 for production of materials with high dielectric permeabilities, which are promising in the field of microelectronics. **Keywords:** Grain, Bimodal Structure, Dielectric Permeability, Curie Temperature



*Corresponding author



INTRODUCTION

The range of the known applications of BST-materials (on the basis of solid solutions (SS) of the system $Ba_{1-x}Sr_xTiO_3$) in microelectronics (phase changers, delayers, resonators and filters) significantly expanded due to the development of amplifier devices. Advantages of these materials included high performance of design elements and the possibility of application of both fronts of control impulse in switching BST-based device, as compared with known powerful semiconductor plasma switches and phase changers. At that the mentioned compounds are in demand both in form of thin ferroelectric (FE) films and in the form volumetric ceramics, however, development of the latter is related with the need to use high temperature, and it requires complex study of process of formation of their crystalline structure, grain structure and electrophysical properties.

OBJECTS AND METHODS OF STUDY

The objects of the study were ceramics of solid solution (SS) system $Ba_{1-x}Sr_xTiO_3$ ($0 \le x \le 1.0$), which were produced using regular ceramic technology with two-stage solid-phase synthesis at $T_1 = 1130 \ ^{\circ}C$, $T_2 = 1150 \ ^{\circ}C$, $\tau_1 = \tau_2 = 4$ hours with intermediate milling and granulation of powders and the following sintering at (1375÷1500) $^{\circ}C$ B depending on composition. Selection of optimum procedures of production of specimens was carried out using the series of specimens (workpieces of Ø 12 mm and height h = 8 mm). As the initial products we used carbonates of Sr and Ba and Ti oxide with "chda" qualification. Microstructure of ceramics was analyzed using "Hitachi TM-1000" electronic microscope. Dielectric characteristics were identified on the basis of temperature-frequency measurements in the range of temperatures (25 ÷ 700) $^{\circ}C$ (including in the mode of heating-cooling of the specimens) and in the frequency range of 0.25-1.10³ kHz (with the following frequencies: 25; 60; 100; 500; 1.10³, 1.10⁴, 5.10⁴, 1.10⁵, 5.10⁵ and 1.10⁶ Hz).

EXPERIMENTAL RESULTS AND DISCUSSION

X-Ray diffraction analysis demonstrated that all SS has perovskite-type structure, there were irrelevant phases. Fig. 1. shows diagram of states of system with consequently appearing tetragonal (T), pseudocubic (PsC) and cubic (C) phases and zones, where they coexist (morphotropic phase transitions, MPT). Fig. 2 shows fragments of microstructures of the study specimens. Their analysis show that they are very nonuniform: in some case there are traces of submelting. Grain structure of some specimens is of clearly bimodal nature. It is worth mentioning that MPT T \rightarrow PsC, PsC \rightarrow C in the vicinity of x = 0.3 and x = 0.7, which is accompanied by the growth of grain, especially in the second case (Fig. 2*a*), and "approaching" in SrTiO₃ leads to serious refinement of structure. The observed phenomenon is explained by the increase of mobility of structural elements in MPT, development of various kinds of defects (vacancies), which take part in mass transfer, which facilitates diffusion processes and recrystallization of ceramics. Electric probe analysis (Fig. 3.) allowed to identify liquid-like states (in Fig. 3 – double intercrystalline boundaries; amorphous inclusions; large euhedral grains), formation of which is related to melting during sintering of thermally stable hydroxide Ba(OH₂).

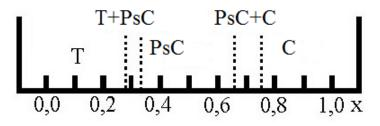


Fig. 1. Phase state diagram of the Ba_{1-x}Sr_xTiO₃ system.

Results of the study of dielectric properties are demonstrated in Fig. 4, which shows relationships of temperature and relative dielectric permeability $\varepsilon/\varepsilon_0$, dielectric dissipation factor, tg δ , at one frequency (f = $5 \cdot 10^5$ Hz) (*a*–*d*), (direct and opposite movement) and at various frequencies (f = $2 \cdot 2 \cdot 10^6$ Hz) (*f*-*i*), as well as relationships of concentration SrTiO₃(x) and Curie temperature, T_c, (continuous lines) and temperature hysteresis, Δ T_c, peak values of $\varepsilon/\varepsilon_0$ (dotted line) (*e*) of SS system (BaSr)TiO₃.

January - February


2015


RJPBCS

6(1)

Page No. 1827









x=0.2

c)




d) x=0.3




January – February 2015




e) x=0.3




x=0.4 f)




x=0.5 g)




h) x=0.6




x=0.7 i)



j) x=0.8



k) x=0.9



x=1.0






Fig. 2. Fragments of microstructure of ceramics of SS of the system (1-x) BaTiO₃- xSrTiO₃ in the interval $0.0 \le x \le 1.0$ (Figure shows values of x).

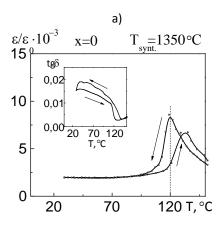
The analysis of Figures demonstrated that descending relationships of T_c and ΔT_c and x, which conforms with the data from literature and shows correspondence of results of measurements of dielectric characteristics at phase diagram of the system (Fig. 1): at x > 0.3 structures become practically cubic, which causes rapid decrease of T_c , when approaching to that concentration. Decrease of ΔT_c with increase of x also in good agreement with the data of X-Ray diffraction analysis: change of types of phase transitions (PT) from primary in the vicinity of BaTiO₃ to secondary in the case of increase of content of SrTiO₃ and explains presence (in the first case) and practical absence (in the second case) of temperature hysteresis, ΔT_c of peak values of ϵ/ϵ_0 .



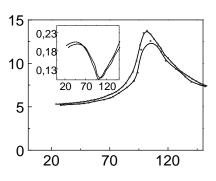
ISSN: 0975-8585







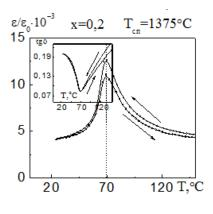


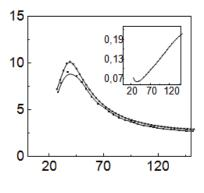


c)

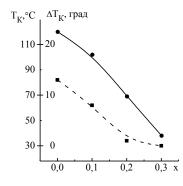


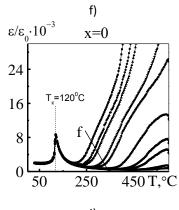






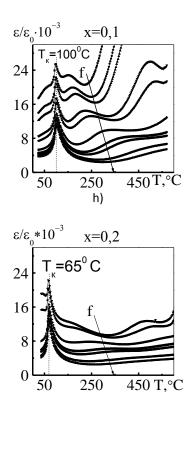








ISSN: 0975-8585



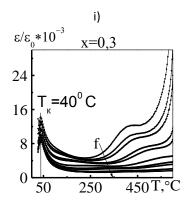


Fig. 4. Relationships of temperature and relative dielectric permeability $\varepsilon/\varepsilon_0$, dielectric dissipation factor, tg δ , at one frequency (f = 500·105 Hz) (a-d), (direct and opposite movement) and at various frequencies (f = 2-2·10⁶ Hz) (f-i), as well as relationships of concentration SrTiO₃(x) and Curie temperature, T_C, (continuous lines) and temperature hysteresis, ΔT_c , peak values of $\varepsilon/\varepsilon_0$ (dotted line) (e) of SS system (BaSr)TiO₃.

Rapid increase of $\varepsilon/\varepsilon_0$ in paraelectric area of $BaTiO_3$ and other SS at temperatures, which are increasing with the increase of frequency of measuring electric fields, is, presumably, caused by irregularities of composition of stoichiometry, including change of oxidation level Ti (Ti⁴⁺ \rightarrow Ti³⁺). Fluctuation of composition is, without a doubt, become the reason for development of Maxwell-Wagner (interphase, interlayer) relaxation, and, thus, dispersion phenomena, which were observed. For SS with $x \ge 0.1$ dispersion of $\varepsilon/\varepsilon_0$ is developing, also, in FE region, which is, clearly, caused by increased conductance of SS.

Table 1 and Fig.5 present electrophysical characteristics of BaTiO₃ and SS of the analyzed system (because of the high conductance attempt to polarize the latter failed). According to the logic of change of structure of SS, maximum of ϵ/ϵ_0 is realized inside MPT area (Fig 5.).

January – February

6(1)



	ρ _{exp} . g/cm ³		P _{rel} . %		/ε ₀	ε ₃₃ Τ /ε ₀	tgδ dl	tgô đì	QM	u.	V ² 1. km/s	Y ² 11.10-11, N/m ²		Z, mraul	Literature	
- [-			14	100	1620									[1]	
- [5.79	0.963						0.014	15	4					[2]	
	5.71	5.71		21	137	1833	0.003	0.013	72		3.31	0.628		18.94	The obtained data	
- [
	d ₃₁ , pC/T		d ₃₃ , pC/T		g ₃₁ , mV·m/N			$g_{33},mV{\cdot}m/N$			K _p			Literature		
[79		191		4.7			11.4		0.354			[1]			
- [163		419							0.354			[2]			
- [78		180		4.8			11.09		0.34			The obtained data			

Table 1.Electrophysical characteristics of BaTiO₃ (at room temperature). (\varnothing 10 mm, T_{synt.} = 1350 $^{\circ}$ C)

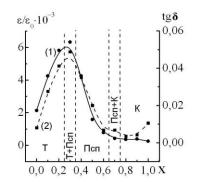
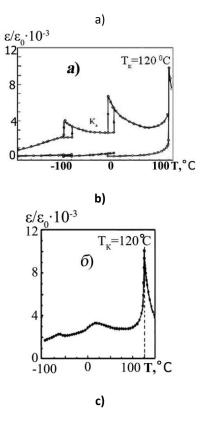


Fig. 5. Relationships of relative dielectric permeability, $\epsilon/\epsilon_0(1)$, dielectric dissipation factor tg δ (2) TP (1-x) BaTiO₃-xSrTiO₃ and concentration of SrTiO₃.



6(1)



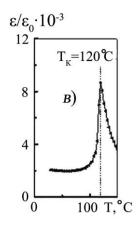


Fig. 6. Relationships of relative dielectric permeability, $\varepsilon/\varepsilon_0$, and temperature of BaTiO₃ *a*) – [3]; *b*) – [1]; *c*) – the obtained data.

High piezoactivity of the specimens of $BaTiO_3$, which were obtained in the studies [5–8], is related to the extremely small values of ceramics grains and, thus, another domain structure. In the studies [5-8] it is provided by hydrothermal synthesis of ultrafine powders of source components, and in [8] – by mechanical activation (ultrafine grinding of products synthesizes in solid-phase) prior to sintering. Those procedure also allowed to decrease temperature of sintering of BaTiO₃ by 100 °C (from 1300 °C, which is usual for production of dense sintering products), to \approx 1200 °C (Table 2).

The obtained data shows that materials with $x \approx 0.2$ and high values of dielectric permeability are prospective from the point of view of application in microelectronic devices.

CONCLUSION

The study presents the results of investigation of structure, grain structure and dielectric properties of solid solutions of the system $Ba_{1-x}Sr_xTiO_3$ ($0 \le x \le 1.0$). The developed materials have high dielectric permeability, and they have prospects for application in microelectronic devices.

The study was carried out with the financial support of the Federal Task Program (Contract No. 14.575.21.0007).

REFERENCES

- [1] Anannieva, A.A., & Ugryumova, M.A. (1973). Development and Study of Ferroelectric Ceramics for Electroacoustic Transducer. In *Barium Titanate* (pp. 195-203). Moscow: Science.
- [2] Ugryumova, M.A. (1969). Piezoelectric ceramics based on solid solutions of (K, Na)NbO₃. Electronic Equipment. Series 14. Materials (Non-organic Dielectrics), 14(20), 130-137.
- [3] Bechmann, R. (1956). *Elastic, Piezoelectric, and Dielectric Constants of Polarized Barium Titanate Ceramics and Some Applications of the Piezoelectric Equations. J. Acoust. Soc. Am. 28, 347*
- [4] Mitsui, T., Hellwege, K.H., & Hellwege, A.M. (1981). *Ferroelektrika und verwandte Substanzen*. Berlin: Heidelberg; New York: Springer-Verlag.
- [5] Takahashi, H., Numamoto, Y., Tani, J., & Tsurekawa, S. (2006). Piezoelectric properties of BaTiO₃ ceramics with high performance fabricated by microwave sintering. Japanese Journal of Applied Physics, 9B (45), 7405-7409.
- [6] Karaki, T., Yan, K., & Adachi, M. (2007). Japanese Journal of Applied Physics, 10B(46), 7035-7039.
- [7] Liu, W, & Ren, X. (2009). Large Piezoelectric Effect in Pb-Free Ceramics. Phys. Rev. Lett, 103.
- [8] Shao, S., Zhang, J., Zhang, Z., Zheng, P., Zhao, M., Li, J., & Wang, C. (2009). High piezoelectric properties and domain configuration in BaTiO₃ ceramics obtained through the solid-state reaction route. Journal of Physics D: Applied Physics, V. 41. No. 12. P. 12540.
- [9] Zheng, P., Song, K.X., Qin, H.B., Zheng, L., & Zheng, L.M. (2013). *Piezoelectric activities and domain patterns of orthorhombic Ba*(Zr,Ti) O_3 *ceramics. Current Applied Physics, 6* (13), 1064-1068.
- [10] Yaffe, B., Hook, U., & Yaffe, G. (1974). *Piezoelectric Ceramics*. Moscow: Mir.



ISSN: 0975-8585